## PHS Scientific House

International Journal of Pharma Research and Health Sciences

Available online at www.pharmahealthsciences.net



### **Original Article**

# Assessing the Burden of Cancer- A Five –Year Retrospective Study

Celine T M<sup>1,\*</sup>, Jimmy Antony<sup>2</sup> Department of Community Medicine, MOSC Medical College, Kolenchery,India.

ARTICLE INFO A B S T R A C T
------------------------------

Received: 09 Mar 2015	Background and objective: Nowadays more people suffering from cancer
Accepted: 16 Apr 2015	and also the incidence of cancer was increasing. The treatment of cancer
	was very expensive it will affect their family and also the nation. The main
	objective of the study was to evaluate the proportion of malignant
	neoplasm among the neoplasm cases and to find the different types of
	malignant neoplasm and also find case fatality rate due to neoplasm
	during the period from 1st April 2005 to 31st March 2010 in a teaching
	hospital. Materials and Methods: This retrospective study was conducted
	in a teaching hospital among patients admitted with neoplasm. Data were
	collected from the medical records department which follows the
	guidelines of International Classification of Diseases (ICD)-10 coding.
	Results: Out of 2376 neoplasm cases, 1003(42.21%) were males and
	1373 (57.79%) were females. Neoplasm cases were more in the age group
	of 36-50 years. Of the neoplasm cases, 1086(45.7%) were malignant
	cases. Lung cancer was more predominant in males 67(6.68%) than
	females 9(0.66%). Case fatality of neoplasm was 117 (4.92%). It was more
	in males 82(8.18%) than females 35 (2.55%). Case fatality was more in the
	age group of above 50 years compared to the age group 36-50 years.
	Conclusion: The study showed that most of malignant neoplasm was
	occurred in the digestive organs. And most of the deaths occurred due to
	malignant neoplasm of digestive organs. Most of the cancers should be
	curable at the earliest stages. Early detection camps will be helped for
	early detection.
	Key words: Neoplasm, Cancer, Male, Female

Corresponding author \* MS Celine T M Department of Community Medicine, MOSC Medical College, Kolenchery,India. E Mail: Celin09@rediffmail.com Mobile No. 9747266518

#### 1. INTRODUCTION

Cancer is a major burden of disease in the worldwide but there are noticeable geographical changes occurred it causes the incidence of disease in the specific region of body part. WHO reported that in each year 10 million people are diagnosed and above 6 million deaths occurred due to cancer and also mentioned that 22 million people are suffering from cancer. <sup>1</sup> According to Ferlay's study the incidence of cancer was 10.1 million and its mortality was 6.2 million and 22.4 million persons suffering from cancer in 2000. <sup>2</sup> And in another study its incidence was 13 million and deaths was 8 million in the worldwide.<sup>3</sup>

According to the report of a study mentioned that mortality of cancer was 635000 in India in 2008 and it was about 8% of the total deaths in the world and about 6% of the total deaths in India.<sup>3</sup> In India, it is one of the ten major leading causes of deaths. And it was about 3 million new cases were reported.<sup>3</sup> A study mentioned that the most common types of cancers are oral cavity, lungs, oesophagus and stomach among men and cervix, breast and oral cavity among women.<sup>3</sup> Report of a study mentioned that lung cancer was the most common type of cancer in the developing countries. Death due to lung cancer was the most common type of deaths among all cancer cases in the world.<sup>4</sup> Several studies reported that women with more physical exercise have less risk of developing breast cancer than other women.<sup>5</sup> In general it become a burden of people. The main purpose of the study was to evaluate the proportion of malignant neoplasm and to find the different types of cancers and also to find the case fatality rate due to neoplasm during the period from 1<sup>st</sup> April 2005 to 31<sup>st</sup> March 2010 in a teaching hospital.

#### 2. MATERIALS AND METHODS

The study was a retrospective study conducted on patients admitted in a teaching hospital with cancer 1st April 2005 to 31<sup>st</sup> March 2010.The study population consists of hospitalized patients with neoplasm in the hospital during the period from 1<sup>st</sup> April 2005 to 31<sup>st</sup>

March 2010. Data collected from the Medical records department with the permission of Institutional ethical Committee. This department follows the guidelines of International Classification of Diseases (ICD)-10 coding. Z test is used for the comparing the proportions of two groups. Critical ratio (Z) =difference between proportions / standard error of difference between proportions. Formula for calculating Standard error of difference between proportions =  $(p_1q_1 / n_1) + (p_2q_2 / n_2)$ . P<sub>1</sub> and P<sub>2</sub> are the proportions of two groups. According to the value of critical ratio (Z), P value is taken from the unit normal distribution table with cut off value is 0.05. If it is less than or equal to 0.05 mentioned that there is significant difference between proportions of two groups. Otherwise no significant difference occurred in the proportions of two groups. Analysis was done with the help of Microsoft excel.

#### **3. RESULTS AND DISCUSSION**

Out of 2376 neoplasm cases, 1003(42.21%) were males and 1373(57.79%) females. Of the neoplasm cases, proportion of malignant neoplasm was 1086(45.7%).

Table 1: Age sex distribution of patients admitted with neoplasm in a teaching hospital from  $1^{st}$  April 2005 to  $31^{st}$  March 2010

Age	М	F	Total	P value
0-5	55(5.5%)	77(5.6%)	132(5.56%)	0.90
6-12	48(4.8%)	53(3.9%)	101(4.25%)	0.19
13-19	16(1.6%)	34(2.5%)	50(2.1%)	0.17
20-35	64(6.4%)	146(10.6%)	210(8.84%)	< 0.001
36-50	150(15%)	546(39.8%)	696(29.29%)	< 0.001
51-65	269(26.8%)	340(24.8%)	609(25.63%)	0.08
>65	401(40%)	177(12.9%)	578(24.33)	< 0.001
Total	1003(100%)	1373(100%)	2376	

Neoplasm case was more occurred in the age group of 36-50 years. It was significantly more among females than males in the age group of 20-50 years. But in the age group of above 65 years, it was significantly more in males than females. shown in Table No.1.

Malignant neoplasm was more affected in the digestive organs. It was significantly more in males than females. shown in Table No.2.

Of the malignant neoplasm cases, 76(7.0%) was due to malignant neoplasm of bronchus and lungs, 32(2.95%) was due to malignant neoplasm of thyroid glands and 49(4.5%) was due to malignant neoplasm of brain.

Table 2: Sex wise distribution of patients admitted with neoplasm during  $1^{st}$  April 2005 to  $31^{st}$  March 2010

Type of neoplasm	М	F	Total	Р
				Value
Malignant neoplasm of lip,	79(7.9%)	9(0.65%)	88(3.7%)	< 0.001
oral cavity and pharynx				
(C00-C14)				
Malignant neoplasm of	188(18.7%)	79(5.8%)	267(11.24%)	< 0.001
digestive organs(C15-C26)				
Malignant neoplasm of	74(7.4%)	11(0.8%)	85(3.58%)	$<\!0.001$
respiratory and intra				
thoracic (C30-C39)				
Malignant neoplasm of	7(0.7%)	0(0%)	7(0.29%)	-
bone and articular cartilage				
(C40-C41)				
Malignant neoplasms, skin	7(0.7%)	4(0.29%)	11(0.46%)	0.16
(C43-C44)				
Malignant neoplasm,	11(1.1%)	4(0.29%)	15(0.63%)	0.01
connective and soft tissue				
(C45-C49)				
Malignant neoplasm, breast	0(0%)	121(8.81%)	121(5.09%)	-
and female genital organs (				
C50-C58)				
Malignant neoplasm of	125(12.5%)	0(0%)	125(5.26%)	-
male genital organs				
(C60- C63)				
Malignant neoplasm,	53(5.3%)	15(1%)	68(2.86%)	< 0.001
urinary organs(C64-C68)				
Malignant neoplasm, eye,	30(3%)	19(1.38%)	49(2.06%)	< 0.001
brain and central nervous				
system (C69-C72)				
Malignant neoplasm,	13(1.3%)	24(1.75%)	37(1.58%)	0.44
endocrine glands and				
related structures (C73-				
C75)				
Malignant neoplasm,	46(4.6%)	35(2.55%)	81(3.41%)	< 0.001
secondary and ill-defined				
(C76-C80)				
Malignant neoplasm, stated	72(7.2%)	53(3.71%)	125(5.26%)	< 0.001
or presumed to be primary,				
of lymphoid, hematopoietic				
and related tissue (C81-				
C96)				

	Vol	lume 3 (2), 2	2015, Page-6	343 <b>-</b> 648
In situ neoplasm (D00-D09	) 2(0.2%)	5(0.35%)	7(0.29%)	0.47
Benign neoplasm(D10-	245(24.4%)	960(67.2%)	1205(50.72%	)<0.001
D36)				
Neoplasm of uncertain or	50(5%)	35(2.45%)	85(3.58%)	<
unknown behaviour (D37-				0.001
D48)				
Total	1003(100%)	)1373(100%)	2376	

Table 3: Age wise Case fatality of neoplasm among patientsadmitted in a teaching hospital during 1st April 2005 to 31stMarch 2010

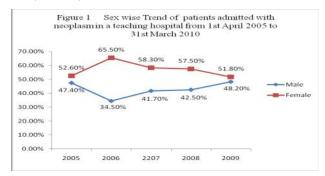
Age group	No. of deaths	No. of Cases	Case fatality	P value
0-5	3	132	2.27	0.62
6-12	3	101	3	0.42
13-19	0	50	0	-
20-35	2	210	1	0.47
36-50	11	696	1.6	Reference
51-65	48	609	7.9	< 0.001
>65	49	578	8.5	< 0.001
Total	117	2376		

Of the Malignant neoplasm, breast and female genital organs, 47(38.84%) was due to malignant neoplasm of breast. Of the malignant neoplasm of respiratory and intra thoracic cases, 76(89.41%) was due to malignant neoplasm of bronchus and lungs. Of the malignant neoplasm, endocrine glands and related structures, 32(86.49%) was due to malignant neoplasm of thyroid glands. Of the malignant neoplasm, eye, brain and central nervous system, 100% was due to malignant neoplasm of brain. Of the malignant neoplasm of male genital organs 117(93.6%) was due to malignant neoplasm of prostate. Of the total malignant cases, 81(7.5%) was due to malignant neoplasm of stomach. Of the malignant neoplasm of digestive organs, 81(30.34%) was due malignant neoplasm of stomach. Proportion of Lung cancer cases 67(6.68%) among male neoplasm cases was significantly high compared to females 9(0.66%) (P < 0.001).

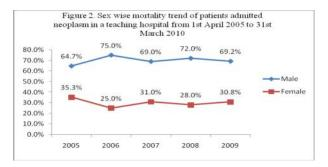
Neoplasm was more in females than males. Female cases were occurred during 1<sup>st</sup> April 2006 to 31<sup>st</sup> March 2007 as Shown in Figure 1.

Celine TM et al.

Of 2376 cases, 117 deaths were reported during the period from  $1^{st}$  April 2005 to  $31^{st}$  March 2010. Case fatality due to neoplasm during this period was 117(4.92%). Case fatality among males 82(8.18%) was significantly more compared to females 35 (2.55%). Case fatality due to malignant neoplasm was 109(10.04%).

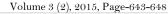


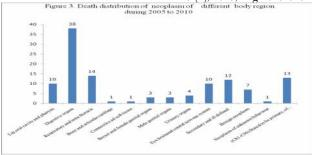
Case fatality was more in the age group of above 50 years compared to the age group 36-50 years. 93.2% of deaths was occurred in the age of above 36 years as Shown in Table No.3. Mortality was more in males in each year as Shown in Figure 2.



Neoplasm cases were more in females than males but deaths were more in males than females.

Most of the deaths were occurred due to neoplasm of digestive organs. Second leading cause of death was due to neoplasm of respiratory and intra thoracic. As shown in Figure 3.





Of the total deaths, deaths due to malignant neoplasm of stomach was 13(11.11%), lungs 14(11.97%), brain 10(8.55%), prostate was 2(1.71%) and breast 1(0.85%).

Dr Pankaj Chaturvedi's study mentioned that more than 5 lakhs of people died due to cancer in the every year in the country. <sup>3</sup> A study noticed that vegetarians have less risk of developing oral<sup>6</sup> and esophageal<sup>7</sup> cancers. Jain MG et.al's and Mills PK et.al's studies mentioned that pulses have reduced the occurrence of cancer.<sup>8, 9</sup>And another study reported that turmeric suppressed and destroyed the blood cancer cell, therefore it will reduce the risk of blood cancer.<sup>10</sup>

Binukumar Bhaskarapillai and et.al's study mentioned that 74% of all cancer cases were occurred in the age group of 50-74 years. <sup>11</sup> In the present study neoplasm cases were more occurred in the age group of above 50 years, 1187(49.96%).

A study reported that 23 times more risk of developing lung cancer among male smokers than nonsmoker males.<sup>12</sup> A study reported that lung cancer is the most commonest cancer among males in the world (12.3% of all cancers). <sup>1</sup> World cancer report mentioned that lung cancer is higher in males.<sup>1</sup> In the present study also showed the same result that the proportion of lung cancer among male neoplasm cases 6.68% was more compared to females 0.66%.

WHO's study reported that breast cancer is 10.4% of all cancers and it is one of the major types of cancers in the world<sup>1</sup>. Its risk is less among vegetarians.<sup>7</sup> Another study reported that breast cancer incidence is increasing in India, it is about 80000 per year.

#### Celine TM et al.

According to Saxena Sand et.al's study, 50% of increase occurred in its incidence from 1965 to 1985.<sup>13</sup> Another study mentioned that it was the most common type of cancer (10.2%) among women and the next leading cause was cervical cancer (17%).<sup>14</sup> Report of another study mentioned that the incidence rate of In situ breast cancer was increased 2.8% per year from 2005 to 2009.<sup>15</sup> In the present study 2% of the total neoplasm cases and 4.4% of the malignant neoplasm cases was due to breast cancer.

Report of a study mentioned that 1% of the incidence of all cancers was due to thyroid cancer in the United States in each year. Among the thyroid cancers papillary carcinomas (80%), follicular carcinomas (10%), modularly thyroid carcinomas (5-10%), anaplastic carcinomas (1-2%) and rare cases of primary thyroid lymphomas and primary thyroid sarcomas.<sup>16</sup>In the present study, of the total cases 32(1.35%) was due to malignant neoplasm of thyroid glands. Of the malignant neoplasm, endocrine glands and related structures, 86.49% was due to malignant neoplasm of thyroid glands.

A study reported that 1-2% of all cancers were due to brain tumour.<sup>17</sup> In the present study 4.5% of malignant neoplasm was due to malignant neoplasm of brain. Of the malignant neoplasm, eye, brain and central nervous system, 100% was due to malignant neoplasm of brain. Gajalakshmi and et.al's study reported that incidence of stomach cancer is decreasing in India compared to other countries and also mentioned that it was very high in Chennai.<sup>18</sup> In the present

study 7.5% of the malignant cases was due to malignant neoplasm of stomach and of the malignant neoplasm of digestive organs, 30.34% was due malignant neoplasm of stomach.

According to Rajaram's study the risk of developing prostate cancer was more among non vegetarians than vegetarians.<sup>19</sup> In the present study, the malignant

neoplasm of male genital organs 3.6% was due to malignant neoplasm of prostate.

Report of a study mentioned that of the 556400 cancer deaths 71% was occurred in the age group of 30-69 years in 2010. In this age group, 8% of the male deaths and 12% of the female deaths was due to cancer. <sup>14</sup> Another study mentioned that 70% of the cancer deaths were occurred in 30-69 years of age in India. The same study mentioned that more than 80% of cancer deaths were occurred in the age group of above 15 years. <sup>20</sup> In the present study 93.2% of deaths were occurred in the age of above 36 years.

#### **4. CONCLUSION**

In the present study the most common type of malignant neoplasm was affected in the digestive organs .Most of the deaths were occurred due to malignant neoplasm of digestive organs. Health awareness about the causative factors of cancer should be given to the community for reducing the amazing growth of cancer. Early detection camps should be helpful for detecting it at the earlier stage and will be able to start treatment at the earliest stage. Some patients can be cured completely with the early detection and treatment.

#### **5. REFERENCE**

- Lionel Gil, Marta Adonis. Genomics and proteomics offer new hopes towards a personalized approach to lung cancer prevention and treatment. Electron. J. Biotechnol. v.6 n.3 Valparaíso dic.
- Ferlay J, Bray F, Parkin DM, Pisani P, eds(2001).Globocan 2000:cancer incidence and mortality worldwide, Lyon, IARCP press.
- Ferlay J, Shin HR, Bray F, et al (2010). Globocan 2008. Cancer Incidence and Mortality Worldwide: IARC Cancer Base No. 10. International Agency for Research on Cancer, Lyon, France.
- 4. Globocan. International Agency for Research on Cancer, France. Available at

Celine TM et al. http://globocan.iarc.fr/factsheet.asp last accessed on June 26, 2012.

- 5. National Cancer Institute. Physical activity and cancer. Fact sheet reviewed on July22,2009.
- Rao DN, Ganesh B, Rao RS, Desai PB. Risk assessment of tobacco, alcohol and diet in oral cancer- a case control study. Int J cancer 1994; 58:469-73.
- Rao DN. Role of vegetarian diet in cancer of the esophagous and female breast in India. Vegetarian Congress Research Presentations Section I: Diet and Chronic disease. Loma Linda university press; 1997. Pp.4, 2003.
- Jain MG, Hislop GT, Howe GR, Ghadirian P. Plant foods, antioxidaits and prostate cancer risk: findings from cancer control studies in Canada. Nutr cancer 1999; 34: 173-84.
- Mills PK, Beeson WL, Philips RL, Fraser GE. Cohort study of diet, life-style and prostate cancer in Adventist men. Cancer 1989; 64: 598-604.
- Aggarwal BB, Kumar A, Bharti AC, Anticancer potential of cur cumin: preclinical and clinical studies. Anticancer Res 2003; 23: 363-98.
- Binukumar Bhaskarapillai\*, Saina Sunil Kumar, Satheesan Balasubramanian . Lung Cancer in Malabar Cancer Center in Kerala - A Descriptive Analysis . Asian Pacific J Cancer Prev, 13 (9), 4639-4643.
- Cancer facts and figures 2013- American cancer society, http://www.cancer.org/acs/groups/content/@epide miologysurveilance/documents/document/acspc-036845.pdf
- Saxena S, Szabo CI,Chopin S, Barjhoux L, Sinilnikova O,Lenoir G et.al. BRCA! And BRCA2 in Indian breast cancer patients. Hum Mutat 2002; 20: 473-4

- 14. http://www.thehindu.com/scitech/health/medicine-and-research/cancer-killed-556-lakh-in-india-in-2010/article3251406.ece
- Chapter 20 in: Mitchell, Richard Sheppard; Kumar, Vinay; Abbas, Abul K.; Fausto, Nelson. Robbins Basic Pathology. Philadelphia: Saunders. ISBN 1-4160-2973-7. 8th edition.
- http://emedicine.medscape.com/article/851968overview
- 17. Indian Express; 70% of brain cancer is curable' 8<sup>th</sup>
  October 2013, http://www.indianexpress.com/news/-70--of-braincancer-is-curable-/1092581/
- Gajalakshmi V, Swaminathan R, Shanta V. An independent survey to Assess Completeness of Registration: Population Based Cancer Registry, Chennai, India. Asian Pac J Cancer Prev 2001; 2: 179-83.
- 19. Rajaram S, Sabate J. Health benefits of a vegetarian diet. Nutrition 2000; 16:531-3.
- 20. Rajesh Dikshit, Prakash C Gupta, Chinthanie Ramasundarahettige, Vendhan Gajalakshmi, Lukasz Aleksandrowicz, Rajendra Badwe etal. Cancer mortality in India: a nationally representative survey. www.thelancet.com Published online March 28, 2012.